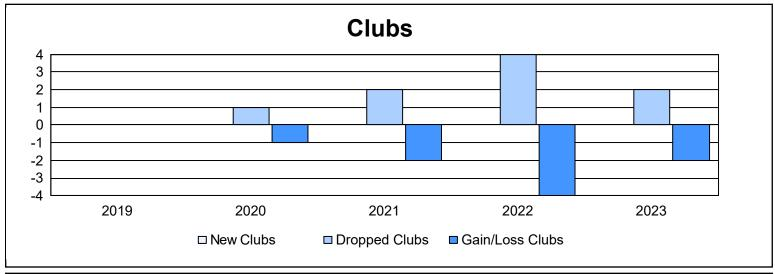
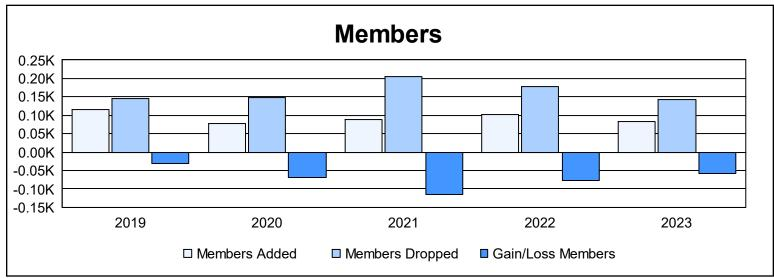
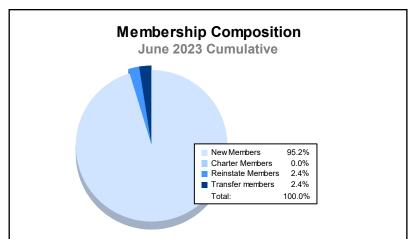
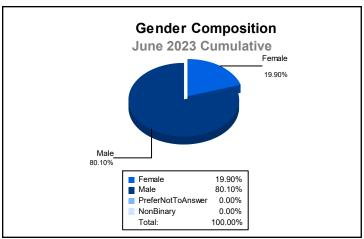
District 1 M As of June 2023 Cumulative

| Year | New Clubs | Dropped Clubs | Gain/ Loss Clubs | New Members | Charter Members | Reinstate Members | Transfer Members | Total Member Added | Total Members Dropped | Gain/ Loss Members |
|-----------|--------------|------------------|------------------------|----------------|--------------------|----------------------|---------------------|--------------------------|-----------------------------|--------------------------|
| 2018-2019 | 0 | 0 | 0 | 113 | 0 | 1 | 1 | 115 | 146 | -31 |
| 2019-2020 | 0 | 1 | -1 | 69 | 1 | 2 | 5 | 77 | 147 | -70 |
| 2020-2021 | 0 | 2 | -2 | 83 | 1 | 3 | 2 | 89 | 204 | -115 |
| 2021-2022 | 0 | 4 | -4 | 88 | 0 | 2 | 13 | 103 | 179 | -76 |
| 2022-2023 | 0 | 2 | -2 | 79 | 0 | 2 | 2 | 83 | 142 | -59 |
| Average | 0 | 2 | -2 | 86 | 0 | 2 | 5 | 93 | 164 | -70 |









MBR0065 Page 2 of 2 9/8/2023 4:13:21PM